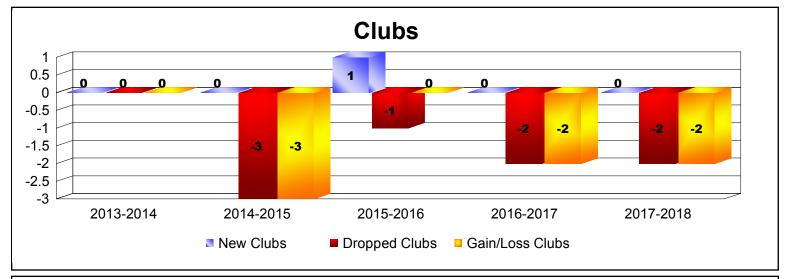
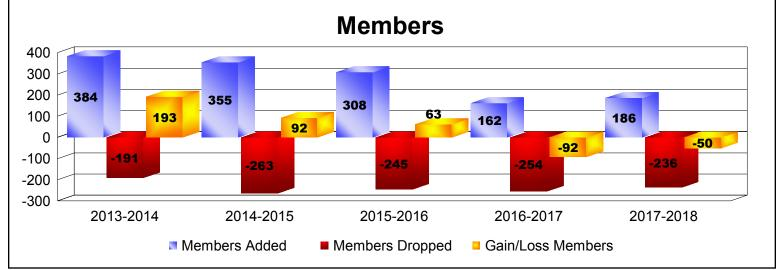
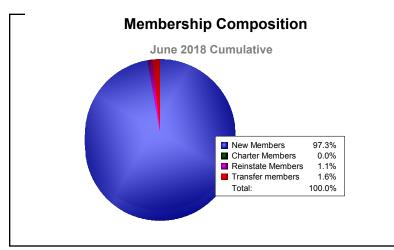
District 331 B

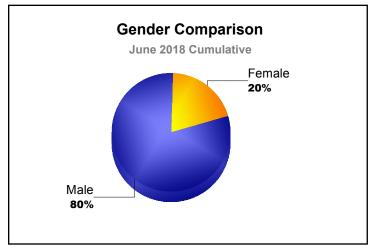
As of June 2018 Cumulative

Year	New Clubs	Dropped Clubs	Gain/ Loss Clubs	New Members	Charter Members	Reinstate Members	Transfer Members	Total Member Added	Total Members Dropped	Gain/ Loss Members
2013-2014	0	0	0	379	0	2	3	384	-191	193
2014-2015	0	-3	-3	352	0	2	1	355	-263	92
2015-2016	1	-1	0	280	20	2	6	308	-245	63
2016-2017	0	-2	-2	158	0	2	2	162	-254	-92
2017-2018	0	-2	-2	181	0	2	3	186	-236	-50
Average	0	-2	-1	270	4	2	3	279	-238	41









MBR0065 Page 1 of 1 8/27/2018 9:23:39AM